

Remote Monitoring for Business





ALTA® IoT Gateway

General Description

The Monnit ALTA® IoT Gateway uses 4G LTE CAT-M1/NB2 cellular technology to control ALTA® Wireless Sensor settings without additional IT infrastructure. All you need is a power source and the iMonnit cloud platform to monitor your environment and equipment using Monnit's industry-leading wireless devices. The ALTA IoT Gateway communicates with ALTA Sensors and iMonnit to deliver data and send alerts about various machine, equipment, or area conditions.

The IoT Gateway is available in two versions: Commercial and Industrial. The IoT Gateway and iMonnit work together to connect and configure ALTA Sensors over the Internet and make their data accessible virtually anytime, anywhere. The IoT Gateway provides the crucial link that connects ALTA Sensors to iMonnit using 4G LTE CAT-M1/NB2 (4G Long-Term Evolution Category M1/NarrowBand-Internet of Things (NB-IoT) 2) cellular technology. The gateway is equipped with a 60-hour backup battery and will continue to communicate with iMonnit via cellular transmission in the event of a power outage.

Additionally, the IoT Gateway comes with an RJ-45 Ethernet jack (commercial version only) for local device configuration. However, it's ideal for applications without a wired Internet connection or where infrastructure is dedicated to other resources.

The IoT Gateway includes a GNSS location chipset supporting GPS, GLONASS, BeiDou, Galileo, and QZSS satellites. With the proper gateway subscription enabled, gateway location data can be collected, viewed, and distributed to additional software via an application programming interface (API). Location data functionality is only available when the cellular technologies are enabled.

Example Applications

- · Remote Location and Asset Monitoring
- Shipping and Transportation
- Agricultural Monitoring
- Vacant Property Management
- Vacation Home Property Management
- Construction Site Monitoring
- · Data Center Monitoring

IMPORTANT! Before purchasing, you need to verify that your cellular provider is compatible with our gateway. Please click the link below to view the checklist you need to share with your provider.

Provider Requirements

ALTA IoT Gateway Features

- 4G LTE CAT-M1/NB2 cellular technology
- Wireless range of 1,200+ feet through 12+ walls¹
- Frequency-Hopping Spread Spectrum (FHSS)
- Best-in-class interference immunity
- Encrypt-RF® Security (256-bit Diffie-Hellman Key Exchange + AES-128 CBC for sensor data messages)
- 32,000 sensor message memory²
- Over-the-air (OTA) updates (future-proof)
- True plug and play, no hassles for Internet configuration setup
- No PC required for operation
- Local status LEDs with transmission and online status indicators
- Magnetic on/off power button
- AC power supply
- Up to 60-hour battery backup in the event of a power outage
- External magnetic utility switch
- RJ-45 with 10/100BASE-TX Ethernet jack for configuration and server connectivity (commercial version only)
- Location data subscription supported (GPS/GLONASS/BeuDou/Galileo/QZSS)
 - 1 Actual range may vary depending on the environment.
 - Total messages in memory varies with sensor type. (32,000 is for 2 Temperature Sensors. Additional information available at Monnit.com/Support/.

Wireless Range Comparison

Monnit ALTA





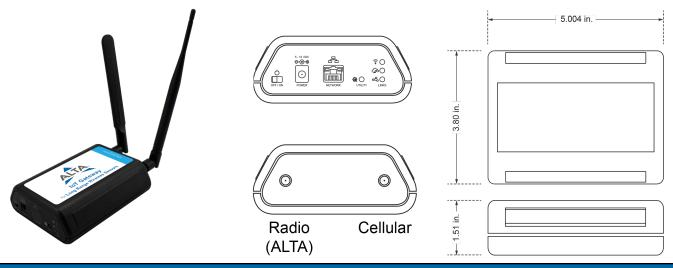


) Other Wireless Platforms



<section-header> Wifi

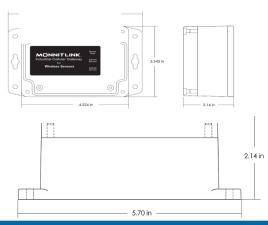




ALTA® IoT Gateway Specifications				
Models				
	MNG2-(FREQUENCY)-CME-CCE-(OPTIONS)			
Cellular				
Cellular Technology	LTE CAT-M1 / NB2 module for global use in bands 1,2,3,4,5,8,12,13,18,19,20,25,26,27,28,66,71,85			
SIM Card Compatibility	Mini-SIM (3FF) 15 mm x 12 mm x 0.76 mm			
Cellular Antenna Type	Connector: SMA / Gain: 5.0 dBi			
GNSS Antenna Type	Internal Mount Active (28db) Ceramic Patch			
GNSS Satellites Supported	GPS, GLONASS, BeiDou, Galileo, and QZSS			
Ethernet				
Hardware	IEEE 802.3 10/100BASE-TX compatible controller			
Operation	Full- and Half-Duplex			
Cross-over Correction	Automatic MDI / MDI-X			
Protocols Supported	DHCP, DNS, UDP, TCP, SNTP, MSVR Proprietary			
Power				
Input Power	90-240 VAC @ 0.1A max (5W), 5.0VDC @ 1000mA max			
Connector	Barrel Jack, 2.1x5.5 mm, Center Positive with 4.5V to 12.5V rating			
	Battery Type: 2900mAh Rechargeable Lithium Polymer			
Battery Backup	Battery Duration: Up to 60 hours			
вашегу васкир	Battery Cycle Life: 500 times			
	Battery Safety: IEC62133			
Mechanical				
Power Connector	2.1 x 5.5 mm			
Ethernet Connector	RJ-45			
LEDs	Internet Connectivity, Gateway Services, ALTA® Network Status			
Enclosure				
Material	ABS			
Dimensions	5.004 x 3.8 x 1.51 in.			
Weight	7 ounces			
Environmental				
Operating Temperature	+5 to +45°C (41 to 113°F)			
Storage Temperature	-20 to +60°C (-4 to 140°F)			
ALTA Wireless				
Transmit Power (EIRP)	50 mW (900 MHz), 25 mW (868 MHz), 10 mW (433 MHz)			
Antenna Type	Connector: RP-SMA / Gain: 3.0 dBi (900/868) 2.5dBi (433)			
Wireless Range				
Security	Encrypt-RF® (256-bit Diffie-Hellman key exchange and AES-128 CBC)			
Device Memory	Up to 32,000 sensor messages (Sensor messages will be stored in the event of an Internet outage and transferred when the connection is restored.)			
Certifications FC CE Industry Canada	Safety: IEC 62368-1; EMC: IEC 55024, IEC 55032, IEC 301489-1, -3, -A, -52, FCC 47 CFR Part 15, subpart B and ICES - 001 Issue 6; RF: 900 MHz product includes model FCC ID: ZTL-G2SC1 / IC: 9794A-G2SC1 and FCCID: XMR202007BG95M6 / IC:10224A-2020BG95M6; 868 MHz product includes Module G2SC1 (IEC 300 220-1, -2); 433 MHz product includes Module G2SC2 (IEC 300 220-1,-2)			


¹ Actual range may vary depending on the installation environment.





ALTA® Industrial IoT Gateway Specifications				
Models				
Cellular MNG2-9-LTE-IN-ND				
Cellular				
Cellular Technology	LTE CAT-M1 / NB2 module for global use in bands 1,2,3,4,5,8,12,13,18,19,20,25,26,27,28,66,71,85			
SIM Card Compatibility	Micro-SIM (3FF) 15 mm x 12 mm x 0.76 mm			
Cellular Antenna Type	Connector: SMA / Gain: 5.0 dBi			
GNSS Antenna Type	Internal Mount Active (28db) Ceramic Patch			
GNSS Satellites Supported	GPS, GLONASS, BeiDou, Galileo, and QZSS			
Power				
Power Interrupt	Magnetic Reed Switch (see page 4 for details)			
Input Power	90-240 VAC @ 0.2A max (15W), 5.9VDC @ 2500mA max			
Power Supply Size	upply Size 2.0 x 3.2 x 1.2 inch (50 x 80 x 30 mm) with 59 inch (1500 mm) cord			
	Battery Type: 2900 mAh Rechargeable Lithium Polymer			
Dottom: Doolses	Battery Duration: Up to 60 hours			
Battery Backup	Battery Cycle Life: 500 times			
	Battery Safety: IEC62133			
Mechanical				
LEDs	Sensor Data, Server Status, Cellular Status			
Device Memory	Up to 32,000 sensor messages (Sensor messages will be stored in the event of an Internet outage and transferred when the connection is restored.)			
Enclosure	Polycarbonate, NEMA 1, 2, 4, 4x, 12 and 13 rated, sealed, and weatherproof			
Weight	16.9 ounces			
Environmental				
Operating Temperature	-20 to 55°C (-4 to 131°F)			
Charging Temperature	0 to 45°C (32 to 113°F)			
Storage Temperature	-20 to +60°C (-4 to 140°F)			
ALTA Wireless				
Transmit Power (EIRP)	50 mW (900 MHz), 25 mW (868 MHz), 10 mW (433 MHz)			
	Connector: RP-SMA / Gain: 3.0 dBi (900/868) 2.5dBi (433)			
Wireless Range	1,200+ ft. non-line-of-sight ¹			
Security	Encrypt-RF® (256-bit key exchange and AES-128 CBC)			
Certifications F© CE Industry Canada	Safety: IEC 60950-1 and IEC 62368-1; EMC: IEC 55024, IEC 55032, IEC 301489-1, -3, -12, -52, FCC 47 CFR Part 15, subpart B and ICES - 001 Issue 6; RF: 900 MHz product includes model FCC ID: ZTL-G2SC1 / IC: 9794A-G2SC1 and FCCID: XPY2AGQN4NNN / IC: 8595A-2AGQN4NNN; 868 MHz product includes Module G2SC1 (IEC 300 220-1, -2); 433 MHz product includes Module G2SC2 (IEC 300 220-1,-2)			

¹ Actual range may vary depending on the installation environment.



Cellular Antenna (Extended Details)			
Frequency Range	698-960/ 1710-2700(MHz)		
Gain	5 dBi		
VSWR	2.5 Max		
Polarization	Vertical		
Impedance	50 (Ω)		
Connector Type	ype SMA male		
Antenna Length	172 mm / 6.77 inch		
Туре	Omni-directional, Multi-band antenna		

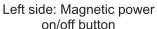


ALTA Antenna (Extended Details)					
Frequency Range	902-946 (MHz)	860 - 870 (MHz)	430 - 435 (MHz)		
Gain	3 dBi	3 dBi	2.5 dBi		
VSWR	1.8 Max	1.8 Max	1.8 Max		
Polarization	Vertical	Vertical	Vertical		
Impedance	50 (Ω)	50 (Ω)	50 (Ω)		
Connector Type	RP-SMA male	RP-SMA male	RP-SMA male		
Antenna Length	210 (mm) / 8.26 inch	210 (mm) / 8.26 inch	210 (mm) / 8.26 inch		
Туре	Omni-directional dipole antenna	Omni-directional dipole antenna	Omni-directional monopole antenna		

USING THE INDUSTRIAL IOT GATEWAY ON/OFF AND UTILITY SWITCHES

The ALTA Industrial IoT Gateway has a magnetic On/Off power switch and utility switch. To operate either button or reed switch, use the magnet that shipped with the gateway. To use, simply place the provided magnet to the touch points on either side of the gateway (highlighted in red below).







Users will receive one of the two magnets.



Right side: Magnetic utility button

Commercial-Grade Sensors

Monnit commercial-grade wireless sensors are designed for applications in ordinary environments (normal room temperature, humidity, and atmospheric pressure). Do not subject these sensors to the following, as these environmental aggressors could degrade the device and its performance, leading to failures and burnout:

- Corrosive or deoxidizing gas, e.g., chlorine gas, hydrogen sulfide gas, ammonia gas, sulfuric acid gas, and nitric oxide
- Volatile or flammable gas
- Dusty conditions
- Extremely low or high pressures
- · Wet or excessively humid locations
- · Places where saltwater, oils, chemical liquids, or organic solvents are routinely present
- Applications/locations prone to excessive or strong vibration
- Other sites where similar hazardous conditions exist

Use these products within the Monnit-specified temperature range. Higher temperatures could deteriorate both the product and its functionality.

For more information about our products or to place an order, please contact our sales department at 801-561-5555. Visit us on the web at www.monnit.com.

Industrial-Grade Gateways | Type 1, 2, 4, 4X, 12, and 13 NEMA-Rated Enclosure

Industrial gateways are enclosed in reliable, weatherproof NEMA-rated enclosures. Our NEMA-rated enclosures are constructed for both indoor or outdoor use and protect the gateway circuitry against the ingress of solid foreign objects like dust and the damaging effects of water (rain, sleet, snow, splashing water, and hose-directed water).

- Safe from falling dirt
- Protects against wind-blown dust
- · Protects against rain, sleet, snow, splashing water, and hose-directed water
- Increased level of corrosion resistance
- Remains undamaged by ice formation on the enclosure

WARNING: Opening the waterproof housing to access the SIM socket or internal utility button will require care to correctly seal the housing. Alternately tighten all screws evenly until achieving a torque of 0.4 N*M or 3.5 in*lbs per screw. Failing to do this may cause the lid to incorrectly seal and the product could be damaged by environmental factors.



3400 South West Temple

Monnit CorporationSalt Lake City, UT 84115801-561-5555www.monnit.com