

Quick Start Guide for ALTA® Sensors

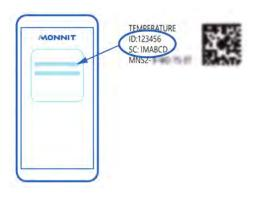
1



Go to imonnit.com. Log in or create an account.


If on mobile, download the iMonnit Mobile App from www.imonnit.com/Setup/InstallApp/.

2




Follow the in-app instructions to add devices to your account.

3



Validate the data in the app. Configure sensor settings as needed.

4



Mount the sensor. Secure the lead, if applicable.