

The Leader in Low-Cost, Remote Monitoring Solutions



Wireless Button Press Sensor

General Description

The Wireless Button Press Sensor detects when the button has been pressed triggering a notification from the

Features

Detects when button is pressed.



Free iMonnit basic online wireless sensor monitoring and notification system to configure sensors, view data and set alerts via SMS text and email.

Principle of Operation

The Wireless Button Press Sensor sends a signal to the iMonnit Online Sensor Monitoring and Notification System by pressing the button, triggering notifications via SMS text or email and tracking the data in the online system and can be reviewed and exported as a data sheet or graph. Notifications can be set up online and alert the user when movement is detected with the ability to only notify within time of day parameters.

Example Applications

- Hotel / Motel front desk call button.
- Restroom service / clean-up request button.
- Service request button.

And many more...

Monnit Sensor Core Specifications

- Wireless Range: 250 300 ft. (non-line-of-sight / indoors through walls, ceilings & floors) *
- RF Communication: 900, 920, 868 and 433 MHz
- · Power: Replaceable batteries (optimized for long battery life, line-power and solar (Industrial only) options are available)
- Battery Life (at 1 hour heartbeat setting): **

2-3 years. Coin Cell > AA battery > 4-8 years Up to 5 years Wifi >

- * Actual range may vary depending on environment. (Wi-Fi sensors typical range is up to 100 ft.)
- ** Battery life is determined by sensor reporting frequency and other variables.

Sensor Types & Options

Wireless Button Press Sensor (AA) 2

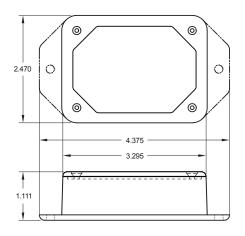
Wireless Button Press Sensor (Coin Cell) 3

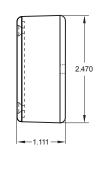
MOWI Wireless Button Press Sensor (Wi-Fi) 4

Notes 5

Wireless Button Press Sensor (AA)







| Technical Specifications | | |
|---|--|--|
| Supply Voltage | 2.0 - 3.6 VDC (3.0 - 3.6 VDC Using Power Supply) * | |
| Current Consumption | 0.7 μA (sleep mode) 2 mA (radio idle/off mode) 2 mA (measurement mode) 25 mA (radio RX mode) 35 mA (radio TX mode) | |
| Operating Temperature Range (Board Circuitry and Batteries) | -18°C to 55°C (0°F to 130°F) using alkaline -40°C to 85°C (-40°F to 185°F) using lithium ** | |
| Optimal Battery Temperature Range (AA) | +10°C to +50°C (+50°F to +122°F) | |
| Button Type | Momentary | |
| Number of Operations | 10,000,000 | |
| Weight | 3.7 Ounces | |
| Wireless Range | 250 - 300 ft. (Through walls, ceilings and floors) Range may vary according to environmental variables | |
| Certifications F© CE III Industry Canada | 900 MHz product; FCC ID: ZTL- RFSC1 and IC: 9794A-RFSC1. 920 MHz product; ARIB STD-T108 R210-103733. 868 and 433 MHz product tested and found to comply with: CISPR 22:2008-09 / EN 55022:2010 - Class B and ETSI EN 300 220-2 V2.4.1 (2012-05). | |

- * Hardware cannot withstand negative voltage. Please take care when connecting a power device.
- ** At temperatures above 100°C, it is possible for the board circuitry to lose programmed memory.

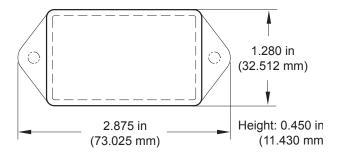
Power Options

Two replaceable 1.5V AA sized batteries are included with the stanadard model. A line-power version with battery backup is also available - allowing it to be powered by a standard 3.0 - 3.6V power supply and use the internal batteries if there is a power interruption.

Power options must be selected at time of purchase as the internal hardware of the sensor must be changed to support the selected power requirements.

Wireless Button Press Sensor (Coin Cell)

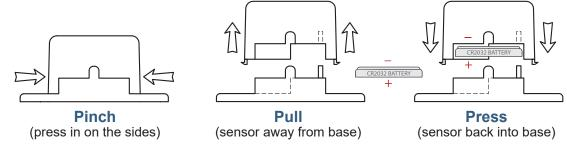




| Technical Specifications | |
|---|--|
| Supply Voltage | 2.0 - 3.6 VDC * |
| Current Consumption | 0.7 μA (sleep mode) 2 mA (radio idle/off mode) 2 mA (measurement mode) 25 mA (radio RX mode) 35 mA (radio TX mode) |
| Operating Temperature Range (Board Circuitry and Coin Cell) | -7°C to +60°C (20°F to +140°F)** |
| Optimal Battery Temperature Range (Coin Cell) | +10°C to +50°C (+50°F to +122°F) |
| Button Type | Momentary |
| Number of Operations | 10,000,000 |
| Weight | 0.7 oz. |
| Wireless Range | 250 - 300 ft. (Through walls, ceilings and floors) Range may vary according to environmental variables. |
| Certifications Fⓒ C€ III Industry | 900 MHz product; FCC ID: ZTL- RFSC1 and IC: 9794A-RFSC1. 920 MHz product; ARIB STD-T108 R210-103733. 868 and 433 MHz product tested and found to comply with: CISPR 22:2008-09 / EN 55022:2010 - Class B and ETSI EN 300 220-2 V2.4.1 (2012-05). |

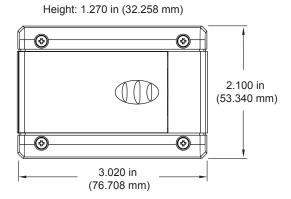
- * Hardware cannot withstand negative voltage. Please take care when connecting a power device.
- ** At temperatures above 100°C, it is possible for the board circuitry to lose programmed memory.

PinchPower™ Enclosure



MOWI Wireless Button Press Sensor (Wi-Fi)





| Technical Specifications | | |
|--------------------------------------|---|--|
| Networking Standards | IEEE 802.11 b/g | |
| Frequency Band | 2.412 - 2.484 GHz | |
| Wi-Fi Security Standards | Open, WEP, WPA, WPA2 | |
| Wi-Fi Security Programming | Via PC software using USB cable. (Can be changed through iMonnit online software.) | |
| Network Settings | Auto DHCP/DNS or Static | |
| Data Logging | Standard - On Wi-Fi disruption, unit will log the first 50 readings and transmit when Wi-Fi connection is re-established. Premiere - Unit can record up to 50,000 readings and transmit when Wi-Fi is available. | |
| Power consumption | 4uA sleep, 35mA active RX, 180mA TX (at +12dBm) | |
| Battery Life | Up to 5 years depending on sensor type, Wi-Fi security, distance from Wi-Fi router, reporting frequency and other variables. (Testing surpassed 90,000 transmissions until battery depletion.) | |
| Wi-Fi Data Rate | Auto configures to best rate for maximum range. | |
| Wireless Range | Up to 100 ft. device range (typical to standard Wi-Fi devices). | |
| Electronics Operating Temperature | Using Alkaline Batteries: -18°C to +55°C (0°F to +130°F) Using Lithium Batteries: -40°C to +85°C (-40°F to +185°F) | |
| Button Type | Momentary | |
| Number of Operations | 10,000,000 | |
| LED Light | Status / activity | |
| Weight | 3.8 oz. | |
| Wireless Range | 250 - 300 ft. (Through walls, ceilings and floors) Range may vary according to environmental variables. | |
| Certifications | FCC ID: T9J-RN171. IC: RSS-210 low-power communication device. CE ID: 0681. | |

- * Hardware cannot withstand negative voltage. Please take care when connecting a power device.
- ** At temperatures above 100°C, it is possible for the board circuitry to lose programmed memory.



High Gain Antenna Option

Monnit Wi-Fi sensors are also available with a detachable high gain antenna to provide a 20-30% increase in range over the standard Wi-Fi sensor. Option uses a different hardware configuration and must be choosen at time of purchase.

Notes

Commercial Grade Sensors

Monnit commercial grade sensors are designed for applications in ordinary environments (normal room temperature, humidity and atmospheric pressure). Do not use these sensors under the following conditions as these factors can deteriorate the product characteristics and cause failures and burn-out.

- Corrosive gas or deoxidizing gas chlorine gas, hydrogen sulfide gas, ammonia gas, sulfuric acid gas, nitric oxides gas, etc.).
- · Volatile or flammable gas.
- · Dusty conditions.
- · Under low or high pressure.
- · Wet or excessively humid locations.
- · Places with salt water, oils chemical liquids or organic solvents.
- · Where there are excessively strong vibrations.
- Other places where similar hazardous conditions exist.

Use these products within the specified temperature range. Higher temperature may cause deterioration of the characteristics or the material quality.



For more information about our products or to place an order, please contact our sales department at 801-561-5555.

Visit us on the web at www.monnit.com.

Monnit Corporation 3400 South West Temple Salt Lake City, UT 84115 801-561-5555 www.monnit.com